TECHNICAL DATA SHEET



(4)

(5)

Brute[®] Hydraulic Motor-Driven Vibrators

CCV Series

With an integral clamp foot, these powerful vibrators suit portable applications like railcar unloading.

DV Series

For permanent installation on large vessels, these vibrators come with four- or six-bolt-hole mount bases.

CV Series

CV Series Vibrators incorporate two bolt-holes for permanent mounting on hoppers, bins, or chutes. Also available for DC electric power.

CC Series

With its cradle lug bracket, the CC Series is suited for applications requiring portability and position changes.

Rule-of-thumb vibrator sizing:

One pound of vibrator force for every ten pounds of bin content. Mount vibrator as close as possible to material outlet. Reinforce mount area to prevent flexure of bin wall at mount location.

Force output data derived from vibrator mounted to 10,000-pound (4530 kg) test block. Frequency and force will decrease on less rigid block. 1. High-Grade Ductile Iron Case provides maximum durability.

 $(\mathbf{1})$

(2)

3

CCV Series

- 2. Low-Maintenance Bearings require lubrication after 500 hours of service.
- 3. Integral Clamp Foot on CCV Series provides portability and positive mounting.
- Powerful, Efficient Motor for long service life, minimal power consumption.
- Adjustable Eccentrics allow tuning of force output of most models to match application.



DV Series



CV Series

PERFORMANCE DATA

	Force Output				Shipping		Part Number	
Model	Maximum		Minimum		Weight		w/Greased	w/Oil Bath
	lb	n	lb	n	lb	kg	Bearings	Bearings
CV2.0-2HB	614	2731	41	182	23	10.4	32005	
CV2.8-5HB CC2.8-5HB	4715	20,973	910	4048	45 52	20.4 23.6	29765 29759	
CCV4-5HB DV4-5HB	4660	20,729	1000	4448	60 70	27.2 31.8	29775 29768	29778 29766
CCV6-25-8HA DV6-25-8HA	8500	37,810	4400	19,572	110 115	50.0 52.2	 18137-02	22108-02 22111-02
CCV6-50-8HA DV6-50-8HA	9500	42,258	4500	20,017	110 115	50.0 52.2	 18137-04	22108-04 22111-04



CC Series

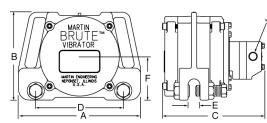


TECHNICAL DATA SHEET

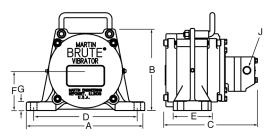
DIMENSIONS

Model	Α	В	С	D	E	F	G	Н	J
CV2.0	8.0 (203)	5.13 (130)	7.78 (198)	6.25 (159)	2.0 (51)	N/A	1.0 (25)	0.5 (13)	0.5 (13)
CC2.8	9.0 (229)	7.12 (186)	9.50 (241)	N/A	3.0 (76)	3.44 (86)	N/A	N/A	0.5 (13)
CV2.8	9.87 (251)	6.87 (174)	9.81 (249)	8.0 (203)	3.0 (76)	3.44 (86)	0.875 (22)	0.75 (19)	0.5 (13)
CCV4 (24)	11.5 (292)	8.25 (210)	9.63 (245)	8.25 (210)	0.94 (24)	4.12 (205)	N/A	N/A	0.5 (13)
DV4	12.0 (305)	8.12 (206)	9.62 (244)	4- holes 2.5 x 10.5 (63.5 x 267)	4.0 (102)	4.0 (102)	0.875 (22)	0.625 (15.0)	0.5 (13)
CCV6	11.3 (287)	11.3 (287)	12.28 (312)	11.25 (286)	1.0 (25)	5.62 (143)	N/A	N/A	0.5 (13)
DV6	18.0 (457)	11.0 (279)	12.63 (321)	6- holes 2 x 2 x 16 (51 x 51 x 406)	6.0 (152)	5.56 (141)	1.12 (29)	0.75 (19)	0.5 (13)

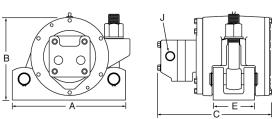
CCV Series



DV Series



CC Series



CV Series

